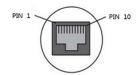
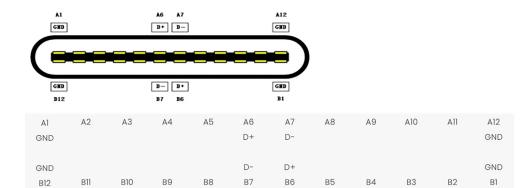


The pinout of the RJ50 connector:

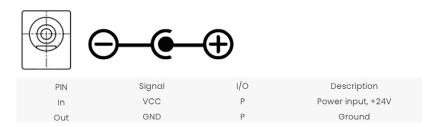


10-PIN	8-PIN	Signal	1/0	Description
1	/	Reserved	Reserved	Reserved
2	1	VCC	Р	Power input, 24V
3	2	VCC	Р	Power input, 24V
4	3	TXD	0	RS-232 output
5	4	RXD	1	RS-232 input
6	5	Reserved	Reserved	Reserved
7	6	Reserved	Reserved	Reserved
8	7	GND	Р	Ground
9	8	GND	Р	Ground
10	/	Reserved	Reserved	Reserved

The pinout of the USB TYPE C:



The pinout of the DC connector:



Dimensions (unit: mm)

